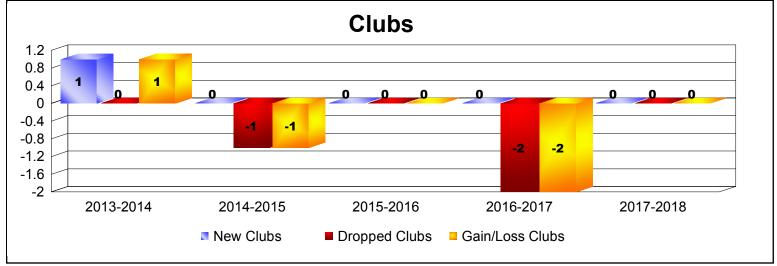
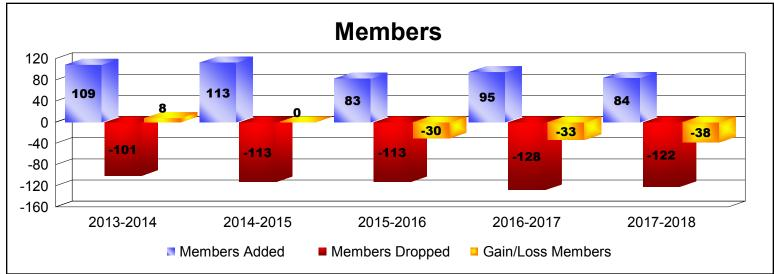
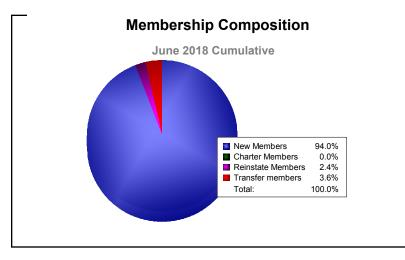
District 104 J

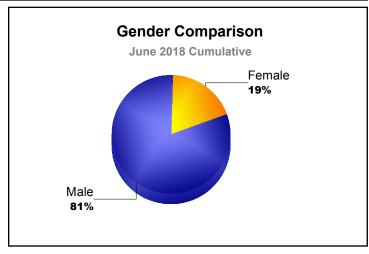
As of June 2018 Cumulative

| Year | New Clubs | Dropped Clubs | Gain/ Loss Clubs | New Members | Charter Members | Reinstate Members | Transfer Members | Total Member Added | Total Members Dropped | Gain/ Loss Members |
|-----------|--------------|------------------|------------------------|----------------|--------------------|----------------------|---------------------|--------------------------|-----------------------------|--------------------------|
| 2013-2014 | 1 | 0 | 1 | 82 | 22 | 1 | 4 | 109 | -101 | 8 |
| 2014-2015 | 0 | -1 | -1 | 104 | 2 | 0 | 7 | 113 | -113 | 0 |
| 2015-2016 | 0 | 0 | 0 | 81 | 0 | 0 | 2 | 83 | -113 | -30 |
| 2016-2017 | 0 | -2 | -2 | 91 | 0 | 1 | 3 | 95 | -128 | -33 |
| 2017-2018 | 0 | 0 | 0 | 79 | 0 | 2 | 3 | 84 | -122 | -38 |
| Average | 0 | -1 | 0 | 87 | 5 | 1 | 4 | 97 | -115 | -19 |









MBR0065 Page 1 of 1 8/27/2018 9:22:14AM